

LSC0507DEM ELECTRIC SCISSOR LIFT



Comply with CE standard

Security and Intelligence

- Intelligent control system, real-time monitoring of equipment status;
- Multiple security protection to ensure personnel safety;
- Intelligent charging system to extend battery service life.

Easy to Control

- Drivable at full height to improve working efficiency;
- The proportion drops and the descent moves smoothly;
 - Forklift pocket, easy to load, unload and transport.

Maintenance Friendly

- Self-lubricating sleeve;
- Swing-out tray on both sides, easy maintenance;
- Fault code indication to facilitate troubleshooting.

Standard Features

- Standard longitudinal forklift sprocket hole Side anti-collision function Adjustable extension platform Active pothole protection All motion alarm Emergency lowering system Drop anti-clip function
- Charging protection system
 Emergency stop button
 Proportional control
 Acousto-optic warning lights
 Drivable at full height
 Folding guardrails
 Over tilt protective system

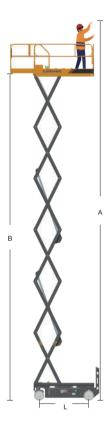


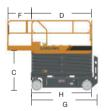
Sales hotline : (+86) 511- 80960018 National service hotline : 4008-899-856 WWW.liugong.com We reserve the right to change the plan and parameters without informing the users as Liugong products are constantly updated and improved.


The product configuration and appearance in the photo are different from the actual model which shoud be subject to the actual product.

Liugong series logo in this brochure is a registered trademark of Guangxi Liugong Group Company, which has been legally authorized to use by us. Others are not allowed to use it without authorization.

LSC0507DEM >>>







Specifications

Specifications		
Item	Unit	LSC0507DEM
Size		
A - Max.Work Height	m	6.5
B - Max.Platform Height	m	4.5
C - Min.Platform Height	m	0.939
D- Platform Length	m	1.3
E - Platform Width	m	0.72
F - Max.Platform Extension Length	m	0.6
G- Overall Length	m	1.47
H- Overall Length(Without Ladder)	m	1.32
I - Overall Width	m	0.76
J - Overall Height (Rails Up)	m	2
K - Overall Height (Rails Down)	m	1.63
L - Wheelbase	m	1.07
M- Ground Clearance (Stowed)	mm	60
N - Ground Clearance (Raised)	mm	16
Performance		
Rated Load on Working Platform	kg	240
Safe Working Load on Extended Platform	kg	110
Max. Occupants	/	2
Travel Speed (Stowed)	km/h	4
Travel Speed (Raised)	km/h	0.7
Turning Radius (Inside)	m	0
Turning Radius (Outside)	m	1.5
Up/Down Time	S	23/21
Max.Gradeability	/	25%
Max. Working Slope (Lateral/Vertical)	o	X1.5°/Y3°
Tire size	mm	230x80
Power		
Drive Motor	kW	0.4
Battery	/	95Ah
Charger	/	24V15A
Weight		
Total Weight	kg	895



Swing-out Tray



Extended Platform



Emergency Lowering System



Safety Overhaul Bracket



Acousto-optic Warning Lights



Folding Guardrails



Steering System



Max.Gradeability 30%